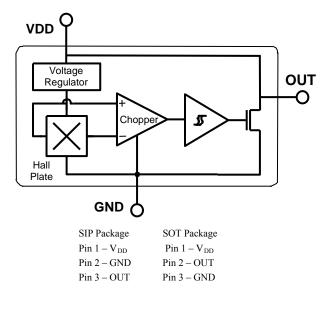


Packages



Functional Block Diagram



Features and Benefits

- 3.5V to 24V Operation
- -40°C to 150°C Superior temperature operation
- CMOS technology
- Low current consumption
- Chopper-stabilized amplifier stage
- Open drain output
- Low sensitivity
- Small Size-SOT23 3L or SIP 3L

both RoHS compliant packages

Application Examples

- Automotive, Consumer and Industrial
- Solid-state switch
- Brushless DC motor commutation
- Speed detection
- Angular position detection
- Proximity detection
- Current detector

General Description

The SS159 is a unipolar Hall-effect sensor IC fabricated from CMOS technology. The device integrates a voltage regulator, Hall sensor with dynamic offset cancellation system, small signal amplifier, Schmitt trigger and an open-drain output driver. With suitable output pull up, they can be used with bipolar or CMOS logic circuits.

These Hall-effect switches are monolithic integrated circuits with tighter magnetic specifications, designed to operate continuously over extended temperatures to +150°C, and are more stable with both temperature and supply voltage changes. The unipolar switching characteristic makes these devices ideal for use with a simple bar or rod magnet.

Thanks to its wide operating voltage range and extended choice of temperature range, it is quite suitable for use in automotive, industrial and consumer applications.

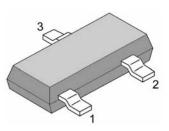
The device is delivered in a Small Outline Transistor (SOT) and in a Plastic Single In Line (SIP 3L flat). Both 3-lead packages are RoHS compliant.

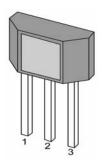


Glossary of Terms

MilliTesla (mT), Gauss RoHS	Units of magnetic flux density: 1mT = 10 Gauss Restriction of Hazardous Substances
Operating Point (B _{OP})	Magnetic flux density applied on the branded side of the package which turns the output driver ON $(V_{1} = V_{1})$
Release Point (B _{RP})	driver ON ($V_{OUT} = V_{DSon}$) Magnetic flux density applied on the branded side of the package which turns the output driver OFF ($V_{OUT} = high$)

Pin Definitions and Descriptions





SOT Pin №	SIP Pin №	Name	Туре	Function
1	1	VDD	Supply	Supply Voltage pin
2	3	OUT	Output	Open Drain Output pin
3	2	GND	Ground	Ground pin

Table 1: Pin definitions and descriptions

Absolute Maximum Ratings

Parameter	Symbol	Value	Units			
Supply Voltage	V _{DD}	28	V			
Supply Current	I _{DD}	50	mA			
Output Voltage	V _{OUT}	28	V			
Output Current	I _{OUT}	50	mA			
Storage Temperature Range	T _S	-65 to 170	°C			
T 11. 2. Al 11. 4 million states and the						

Table 2: Absolute maximum ratings

Operating Temperature Range	Symbol	Value	Units
Temperature Suffix "E"	T _A	-40 to 85	°C
Temperature Suffix "K"	T _A	-40 to 125	°C
Temperature Suffix "L"	T _A	-40 to 150	°C

Exceeding the absolute maximum ratings may cause permanent damage. Exposure to absolute-maximum-rated conditions for extended periods may affect device reliability.



General Electrical Specifications

DC Operating Parameters $T_A = 25 \text{ C}$, $V_{DD} = 3.5 \text{ V}$ to 24 V (unless otherwise specified)							
Parameter	Symbol	Test Conditions	Min	Тур	Max	Units	
Supply Voltage	V _{DD}	Operating	3.5		24	V	
Supply Current	I _{DD}	$B < B_{RP}$	1.5	2.5	5	mA	
Output Saturation Voltage	V _{DSon}	$I_{OUT} = 20 \text{mA}, \text{B} > \text{B}_{OP}$		0.4	0.5	V	
Output Leakage Current	I _{OFF}	$B < B_{RP} V_{OUT} = 24V$		0.01	10	μA	
Output Rise Time	t _r	$R_L = 1k\Omega, C_L = 20pF$		0.25		μs	
Output Fall Time	t _f	$R_L = 1k\Omega, C_L = 20pF$		0.25		μs	

DC Operating Parameters $T_A = 25^{\circ}$ C, $V_{DD} = 3.5$ V to 24V (unless otherwise specified)

Table 3: Electrical Specifications

Magnetic Specifications

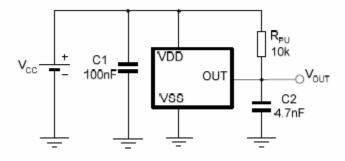
DC Operating Parameters V_{DD} = 3.5V to 24V (unless otherwise specified)

SS159							
Parameter	Symbol	Test Conditions	Min	Тур	Max	Units	
Operating Point	B _{OP}		100	125	150	G	
Release Point	B _{RP}	Ta=25°C,V _{DD} =12V DC	60	85	110	G	
Hysteresis	B _{HYST}			40		G	

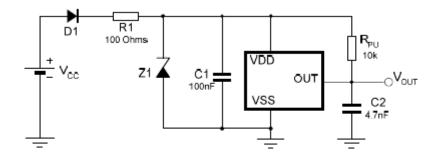
Table 4: Magnetic Specifications

Application Information

Typical Three-Wire Application Circuit



Automotive and Harsh, Noisy Environments Three-Wire Circuit





Application Comments

For proper operation, a 100nF bypass capacitor should be placed as close as possible to the device between the V_{DD} and ground pin.

For reverse voltage protection, it is recommended to connect a resistor or a diode in series with the V_{DD} pin.

When using a resistor, three points are important:

- the resistor has to limit the reverse current to 50mA maximum (V $_{CC}$ / R1 \leq 50mA)
- the resulting device supply voltage V_{DD} has to be higher than V_{DD} min ($V_{DD} = V_{CC} R1.I_{DD}$)
- the resistor has to withstand the power dissipated in reverse voltage condition ($P_D = V_{CC}^2/R1$)

When using a diode, a reverse current cannot flow and the voltage drop is almost constant (≈ 0.7 V).

Therefore, a 100 $\Omega/0.25$ W resistor for 5V application and a diode for higher supply voltage are recommended. Both solutions provide the required reverse voltage protection.

When a weak power supply is used or when the device is intended to be used in noisy environment, it is recommended that figure 13.3 from the Application Information section is used.

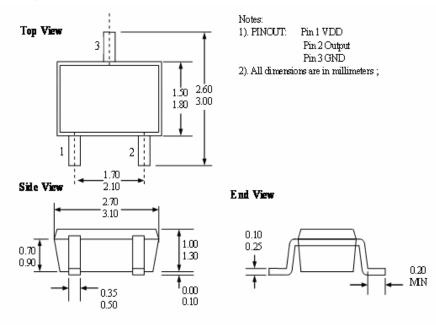
The low-pass filter formed by R1 and C1 and the Zener diode Z1 bypass the disturbances or voltage spikes occurring on the device supply voltage V_{DD} . The diode D1 provides additional reverse voltage protection.

ESD Precautions

Electronic semiconductor products are sensitive to Electro Static Discharge (ESD). Always observe Electro Static Discharge control procedures whenever handling semiconductor products.

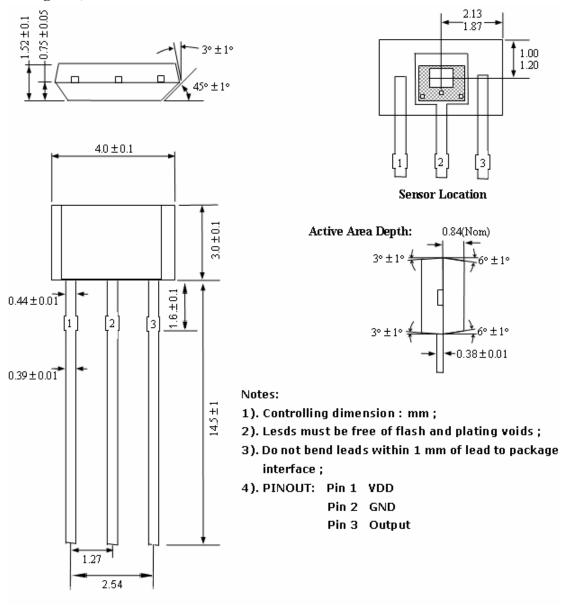
Package Information

Package LH, 3-Pin SOT-23:





Package UA, 3-Pin SIP:



Ordering Information

Part No.	Pb-free	Temperature Code	Package Code	Packing
SS159ESOT	YES	-40°C to 85°C	SOT-23	7-in. reel, 3000 pieces/reel
SS159EUA	YES	-40°C to 85°C	ТО-92	Bulk, 1000 pieces/bag
SS159KSOT	YES	-40°C to 125°C	SOT-23	7-in. reel, 3000 pieces/reel
SS159KUA	YES	-40°C to 125°C	ТО-92	Bulk, 1000 pieces/bag
SS159LSOT	YES	-40°C to 150°C	SOT-23	7-in. reel, 3000 pieces/reel
SS159LUA	YES	-40°C to 150°C	TO-92	Bulk, 1000 pieces/bag